
Grade 4 Unit 10

FOOD AND DRINKS



Functions:

- Making offers
- Expressing basic needs and feelings
 (Making simple inquiries)



Editörler

Prof. Dr. Paşa Tevfik CEPHE Prof. Dr. Kemal Sinan ÖZMEN Prof. Dr. Cem BALÇIKANLI

Yazarlar

Fatma DEMİRCAN Gonca AKISKALI Aysel BERKET Ferdi GÜNAY

Görsel Tasarım Uzmanları

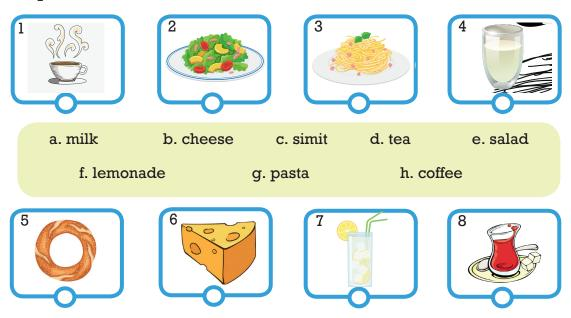
Tolga TANYEL Nafize AĞIR Bahadır UYSAL

Function 1	\$peaking (#
Grade	4 (A1)
Function	Expressing basic needs and feelings (Making simple inquiries)
Skills	Speaking (warm-up) Listening for specific information Speaking (fluency)
Duration	30 minutes
Materials Required	Tapescript 10.1 Worksheet in Appendix A Worksheet in Appendix B
Aims	To recognize simple words and phrases about food and drinks To identify others' needs and feelings in simple oral texts To talk about basic needs and feelings
Procedures	 The teacher asks the students to match the pictures with the words. Then s/he asks them to group these words in Lead in b. The teacher plays the Tapescript 10.1 and asks the students to complete the dialogues. The teacher replays the tapescript and asks the students to match the answers with the questions in Appendix B. In Speaking a, the teacher asks the students to complete the statements and say. The teacher asks the students to work in pairs. S/he wants them to ask and answer questions about the table in Speaking b.

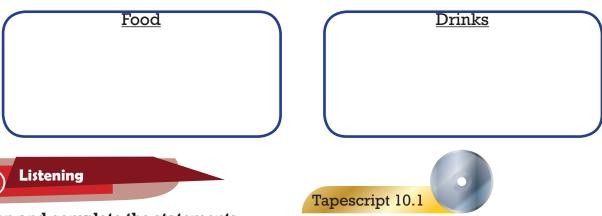
Appendix A

Lead in

a. Match the pictures with the words.

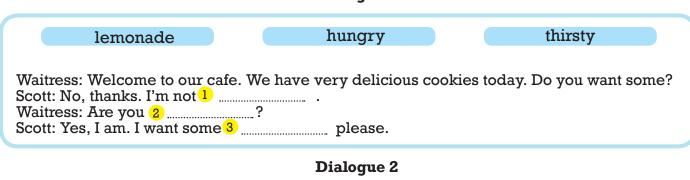


b. Group the words in Lead in a.



a. Listen and complete the statements.

Dialogue 1



thirsty	pasta	hungry	
Waiter: Good afternoon, mad Hillary: Good afternoon. I wa Waiter: Do you want some a Hillary: No, thanks. I'm not	nt some 1, pleas rran with your pasta?	se. I feel 2	

Appendix B





b. Listen again and match the questions with the answers.

1. Is Scott hungry?

a. Scott.

2. Who is thirsty?

b. She wants some pasta.

3. Who is hungry?

- c. No, he isn't.
- 4. What does Hillary want?
- d. Scott wants lemonade.
- 5. Who wants lemonade?
- e. Hillary.



Speaking

a. Complete the statements and say.

I feel hungry. I want ...

I am thirsty. I want ...



b. Work in pairs. Look at the table. Ask and answer questions.

	Mustafa	Ayşegül	Ata	Deniz	Berna	Özge
hungry		✓		√		
thirsty	✓					✓
full			1		1	

Is Mustafa hungry?

No, he is not. He is thirsty.





Function 2	Listening
Grade	4 (A1)
Function	Making offers
Skills	Speaking (warm-up) Listening for specific information Speaking (fluency)
Duration	30 minutes
Materials Required	Tapescript 10.2 Worksheet in Appendix A Worksheet in Appendix B Worksheet in Appendix C
Aims	To understand the offers about basic needs To make offers
Procedures	 The teacher asks the students to circle the correct option in Lead in. The teacher plays the Tapescript 10.2 and asks the students to put a tick for the food and drinks Eric wants. The teacher replays the tapescript and asks the students to put the statements in the correct order. The teacher asks the students to act out the dialogue in Listening b. In Speaking b, the teacher asks the students to work in pairs. S/he wants them to use the prompts and ask and answer questions. The teacher asks the students to focus on the Spotlight in Appendix C. In the Project, the teacher assigns the students to prepare a puzzle and offer the food and drinks in the puzzle to his/her friends.

Appendix A

Lead in

Circle the correct option.

- 1. I feel hungry. I want some
- 2. I'm thirsty. I want some



4. I'm hungry. I want some

3. I feel thirsty. I want some



5. I'm hungry. I want a



6. I feel thirsty. I want some





Listening

Tapescript 10.2

a. Listen and tick the food and drinks Eric wants.



b. Listen again and put the statements in the correct order.

- What about a cupcake?

 1 Welcome Eric! How are you?

 Would you like a sandwich?

 Of course.
 - I'm tired mom. Totally.
- Do you want some coffee with it?

 No, mom. I don't like it.
- Sure. Want some honey in your milk?
- I want some milk. I feel thirsty.

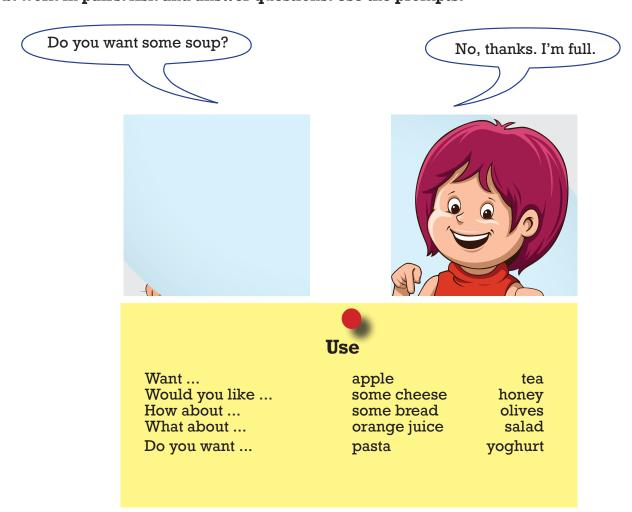
 Are you hungry?



a. Act out the dialogue in Listening b.



b. Work in pairs. Ask and answer questions. Use the prompts.



Appendix C

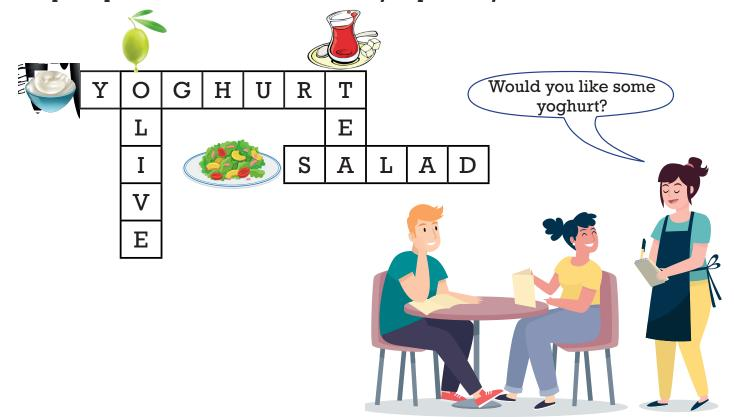


Are you a talented person? Can you do different things at the same time?



Project

Prepare a puzzle. Offer the food and drinks in your puzzle to your friends.



Listening Texts

Function 1 Appendix A Listening a

Tapescript 10.1

a. Listen and complete the statements.

Dialogue 1

Waitress: Welcome to our cafe. We have very delicious cookies today. Do you

want some?

Scott: No, thanks. I'm not hungry.

Waitress: Are you thirsty?

Scott: Yes, I am. I want some lemonade,

please.

Dialogue 2

Waiter: Good afternoon, madam.

Hillary: Good afternoon. I want some

pasta, please. I feel hungry.

Waiter: Do you want some ayran with

your pasta?

Hillary: No, thanks. I'm not thirsty.

Appendix B

Tapescript 10.1

b. Listen again and match the questions

with the answers.

Function 2 Appendix A Listening a

Tapescript 10.2

a. Listen and tick the food and drinks Eric wants.

Mrs. Sanders: Welcome Eric! How are you?

Eric: I'm tired mom.

Mrs. Sanders: Are you hungry?

Eric: Totally.

Mrs. Sanders: Would you like a sandwich?

Eric: No, mom. I don't like it.

Mrs. Sanders: What about a cupcake?

Eric: Sure.

Mrs. Sanders: Do you want some coffee with

it?

Tapescript 10.2

b. Listen and put the statements in the correct order.

Eric: I want some milk. I feel thirsty.

Mrs. Sanders: Want some honey in your milk?

Eric: Of course.

The Key

Function 1 Appendix A Lead in a	Listening a Dialogue 1 1. hungry 2. thirsty
1.h 6.b 2.e 7.f	3. lemonade
3. g 8. d 4. a 5. c	Dialogue 2 1. pasta 2. thirsty 3. hungry
T	J ,

Lead in b

<u>Food</u>	<u>Drinks</u>	Appendix B Listening b
salad	coffee	l. c
pasta	milk	2. a
yoghurt	lemonade	3. e
simit	tea	4. b
cheese		5. d

Function 2 Appendix A Lead in

- 1. yoghurt 2. milk 3. some water 4. some pasta 5. a cupcake 6. some lemonade
- Listening a

milk, honey, cupcake

Listening b

7-5-2-9-8-10-1-12-4-6-11-3

References

(2018) İngilizce Dersi Öğretim Programı (İlkokul ve Orta
okul 2,3,4,5,6,7 ve 8. sınıflar).
 $\bf Ankara: MEB$

Visual Reference

<u>Name</u>	<u>Date</u>	<u>Pages</u>	Web pages
shutterstock_1224949045 shutterstock_1047211165	28.07.2020 28.07.2020		https://www.shutterstock.com/tr/image-vector/set-avatars-different-boys-girls-isolated-1224949045 https://www.shutterstock.com/tr/image-vector/cute-cartoon-boy-girl-sport-clothes-1047211165